# PRESENTATION RESULTS

CODELCO

### FIRST QUARTER

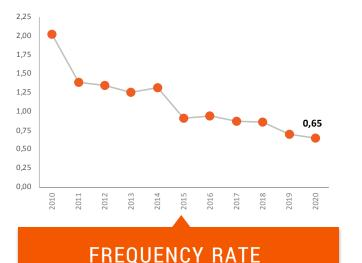
May 2020



## **OCCUPATIONAL SAFETY: FEWER ACCIDENTS WITH TIME LOST**

#### FREQUENCY RATE | staff and third party personnel

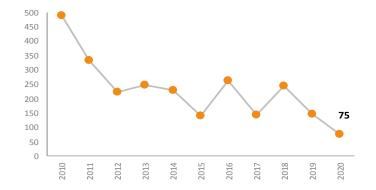
(Accidents with time lost / Millions of person-hours worked)



The frequency rate shows a value of **0.65**, similar to the same period in 2019. Notably, accidents with time lost dropped by 12.5%. SEVERITY RATE We are maintaining our downward trend and zero fatal accidents this year, the reduction in our severity rate was 57.8%.

#### **SEVERITY RATE | staff and third party personnel**

(Days lost including permanent factor / Millions of person-hours worked)





- Remote working at all administrative units of work centers.
- Persons aged over 65 or at risk not to access sites.

 Permanent cross-platform self-care and hygiene information campaign: murals, posters, advice over email or WhatsApp.  Protocol updating to maintain physical distancing and reduce personnel density at operations and shared use areas; online health survey and preventive temperature check at start of shift.

WE ALSO OVERSEE PROTECTION OF OPERATIONAL CONTINUITY AND THE ORGANIZATION'S FINANCIAL HEALTH



## #JuntosNosCuidamos (Looking after ourselves together): Community support

#### plan

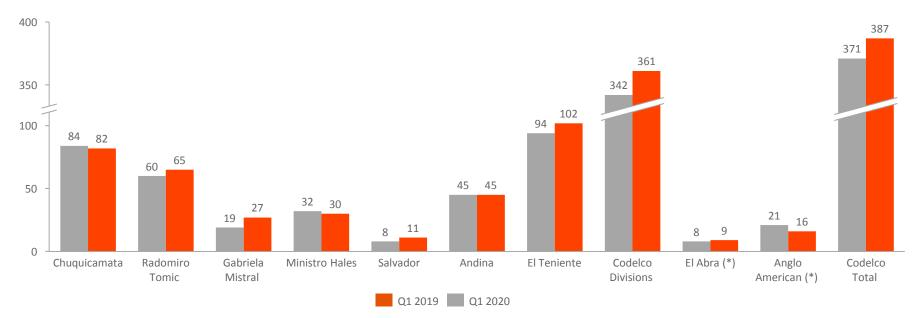
- Medical supplies for 69 services —12 hospitals, 35 Family Health Center (Cesfam) locations, and 22 health posts in nearby communities — including full-face masks and PCR equipment, throughout the five regions where we operate.
- Health kits for almost
  100,000 families in
  neighboring
  communities.
- Disinfection of public spaces in 21 districts.
- Education and promotion of self-care in operations sites' areas of influence.



## Results Quarter One 2020

## AT 361,000 TONS, CODELCO ACHIEVED A 5.7% RISE IN PRODUCTION ON Q1 2019

The increase is down to operational continuity and enhanced treatment at plants.



(\*) Production figure reflects proportion Codelco ownership: El Abra 49%, Anglo American Sur 20%.

## CODELCO SIGNIFICANTLY REDUCED ITS C3 COSTS BY 26% AND MAINTAINED COMPETITIVE C1 COSTS WITH A 2% REDUCTION

	Q1 2020	Q1 2019	VAR (%)
Net cathode cost (C3)	182.9	247.4	-26%
Direct cost (C1)	132.7	134.7	-2%

#### **REDUCTION IN C1 COST** IS MAINLY DUE TO:

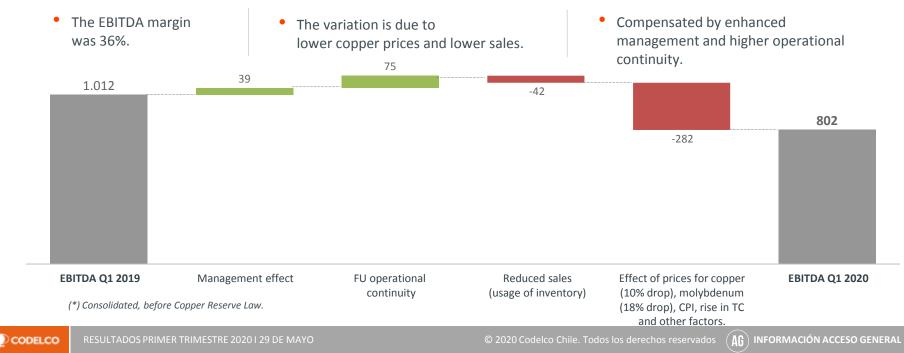
- Positive effects of a stronger dollar.
- Operational continuity at our smelter units, which enhanced our product portfolio.
- Increased production.
- Increased byproduct sales.

#### **REDUCTION IN C3 COST**

The factors behind reductions in C1 costs come on top of lower non-operational expenditure and a lack of collective negotiations during the period.

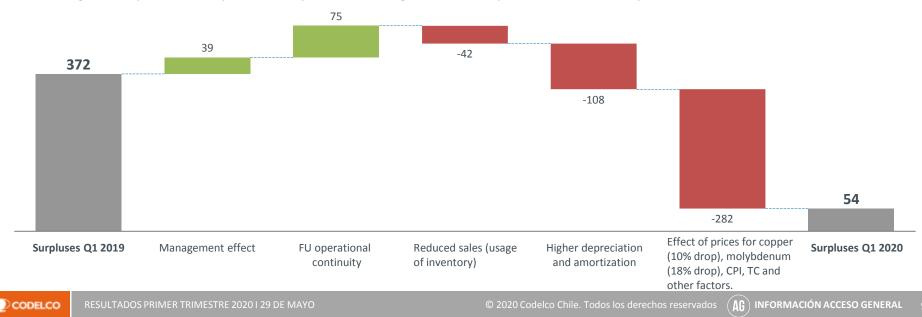








The reduction in surpluses was due to a significant drop in copper prices, reduced sales, and higher amortization of mining development, compensated by better management and operational continuity.



## STRUCTURAL PROJECTS THAT ASSURE CODELCO'S FUTURE

### IN CONSTRUCTION

#### CHUQUICAMATA SUBTERRÁNEA Total progress 98%.

- Changing facilities and part of the northern industrial zone were transferred to the client (the division).
- Four secondary extraction blowers were delivered and commissioned.
- Temporary suspension due to the health crisis was reported on March 25.
- The project is now undergoing reactivation.

#### TRASPASO ANDINA Total progress 86%.

- Completion of mechanical assembly of principal primary crusher equipment.
- Assembly of secondary crusher electrical equipment started.
- The project was put under temporary suspension on March 25 due to the health crisis.
- Project staffing was increased from 117 in late April to 362 in early May, as scheduled.

#### **NUEVO NIVEL MINA** Total progress 58%.

#### Andes Norte NNM

- Primary crusher plant construction and installation contract tender process launched.
- Construction maintained with 60% staffing due to the health crisis, prioritizing critical path activities.

#### Diamante / Andesita:

- Early phase: opening of Adit 77.
- Investment project under internal review and review by Cochilco MDSF.
- Project continuity was maintained at 50%, during the health crisis.

## STRUCTURAL PROJECTS THAT ASSURE CODELCO'S FUTURE

## **PROJECTS IN PLANNING**

#### **MINA RAJO INCA**

- On February 28, 2020 the project was approved by the Environmental Evaluation Commission.
- Investment project under internal review and review by Cochilco – MDSF for decision making.
- Early phase activities were completed in March.

#### **DESARROLLO FUTURO ANDINA**

- Feasibility study stage, with progress at 69%.
- Contracts for engineering and EIA under development.

#### PLANTA DESALINIZADORA DISTRITO NORTE

• Under review.

# Management summary

CODELCO





### 361,000 tons

of copper produced, 5.7% higher than in the same quarter of 2019



### C1 costs: 132.7 c/lb, -2% compared to the first quarter of last year



C3 costs: 182.9 c/lb, equivalent to -26% compared to the first quarter of 2019



US\$ 54 million in surpluses



Operational cash flow generation (Ebitda) US\$ 802 million, with a margin of 36%

CODELCO RESULTADOS PRIMER TRIMESTRE 2020 I 29 DE MAYO

# Annexes /

#### WE INVITE YOU TO CHECK THE RESULTS OF THE COMPANY OF ALL THE PEOPLE OF CHILE AT

WWW.CODELCO.COM

